

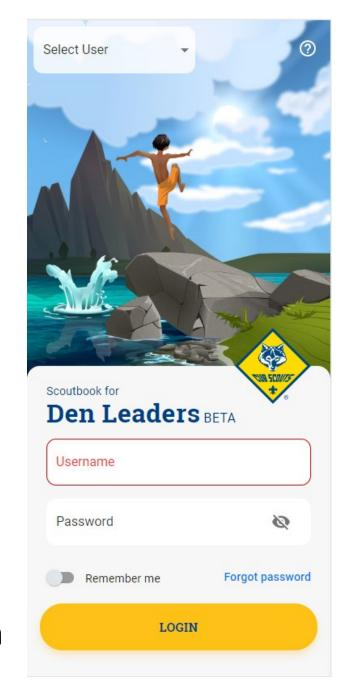


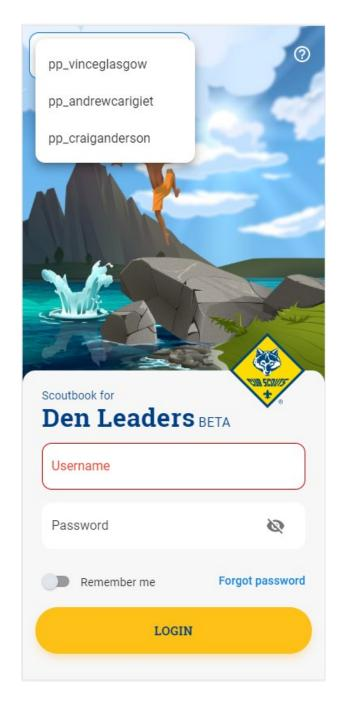
# Logging in is Easy!

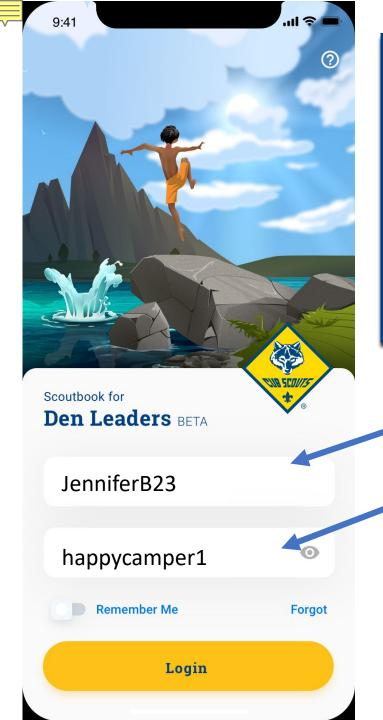
From your smart phone's browser, navigate to <a href="https://leaderpp.scouting.org">https://leaderpp.scouting.org</a>.

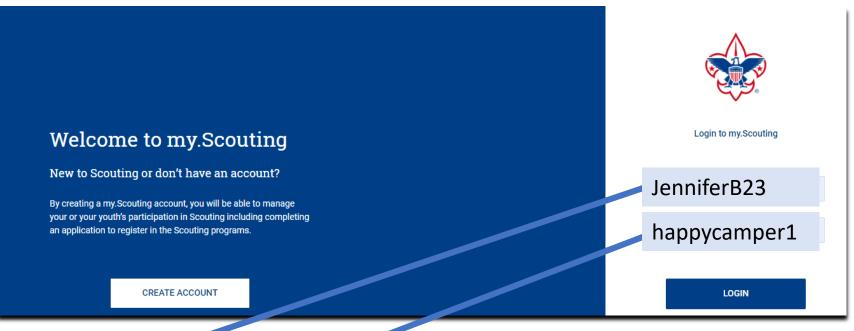
Select a user to log in as. Click "Login".

After you login you can utilize your smart phone's features such as Touch ID.



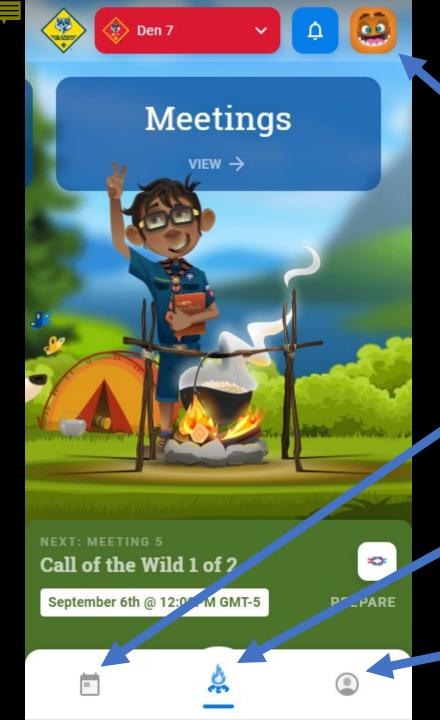






Outside of the testing environment, den leaders will log in with their my.scouting account.

After you login you can utilize your smart phone's features such as Touch ID.



### Navigation

Find your account details where your picture is.

Your meetings can be found in the calendar icon.

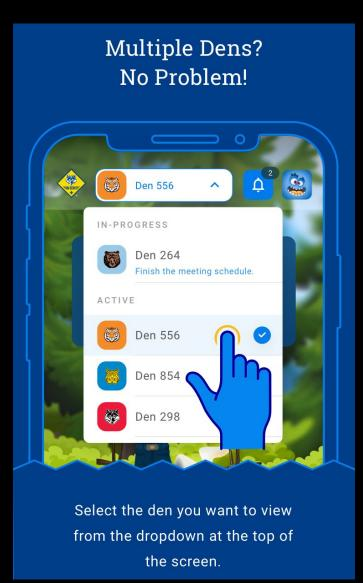
Home is always back at the campfire.

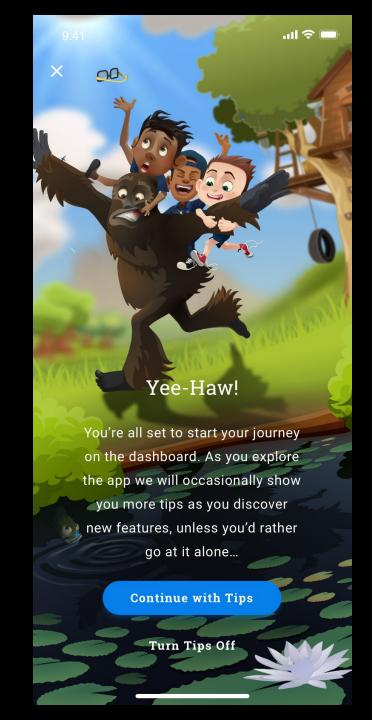
Scouts, leaders, and parents are in your den's roster.



#### After log in, you're greeted with a quick tour.

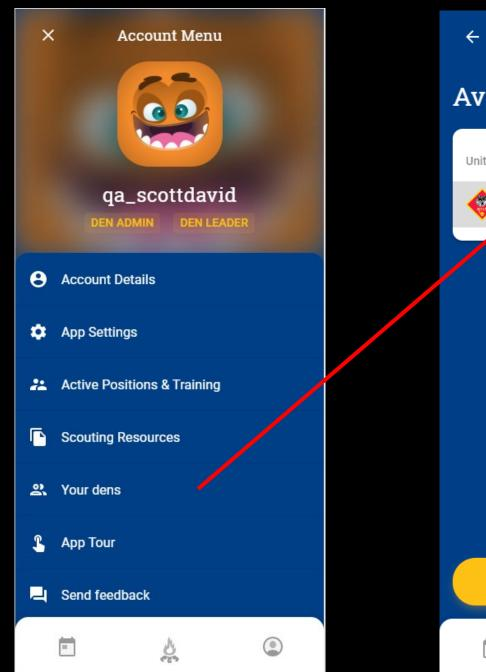




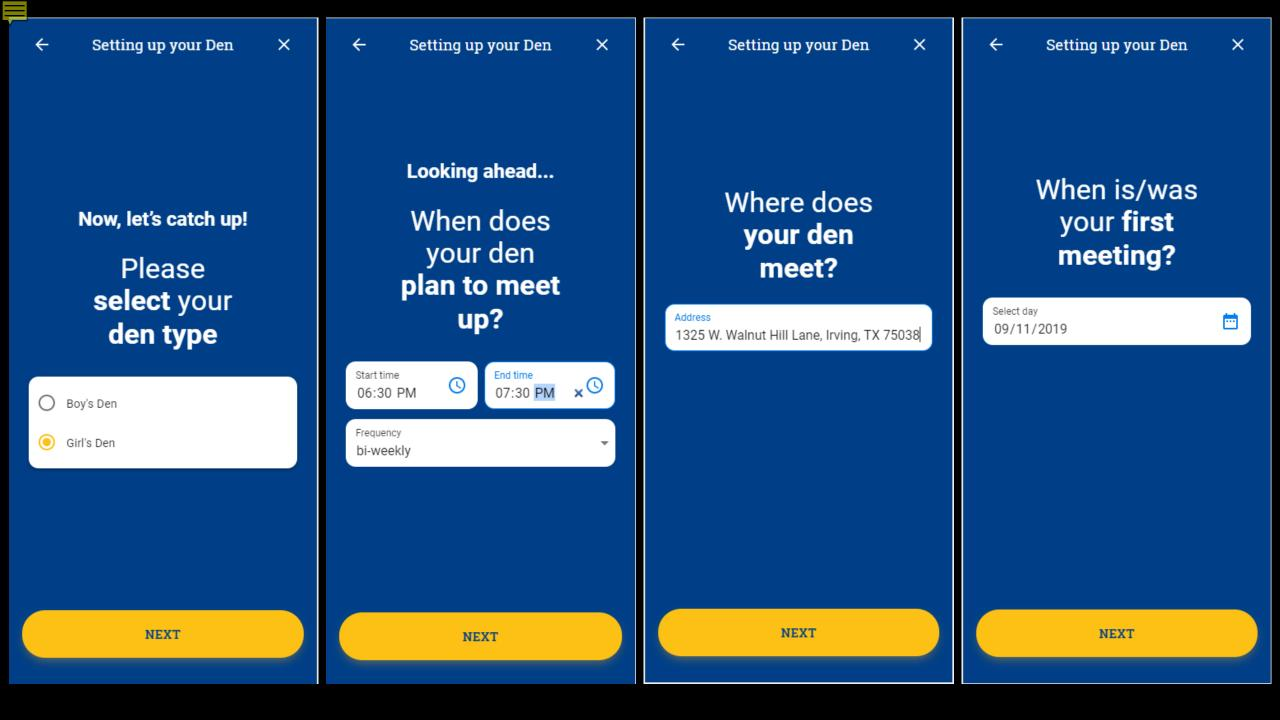


# Setting Up Your Den's Meetings

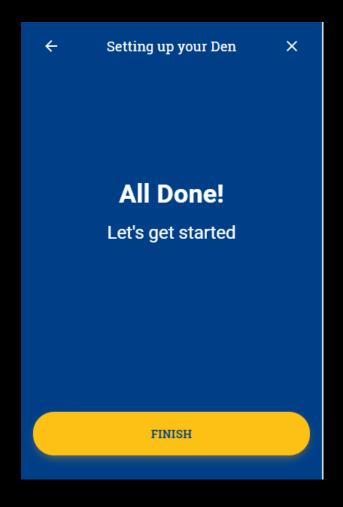
- 1. Navigate to your account
- 2. Click on "Your dens"
- 3. Select the den you wish to set up
- 4. Click "Setup Den"
- 5. Walk through 4 short questions...

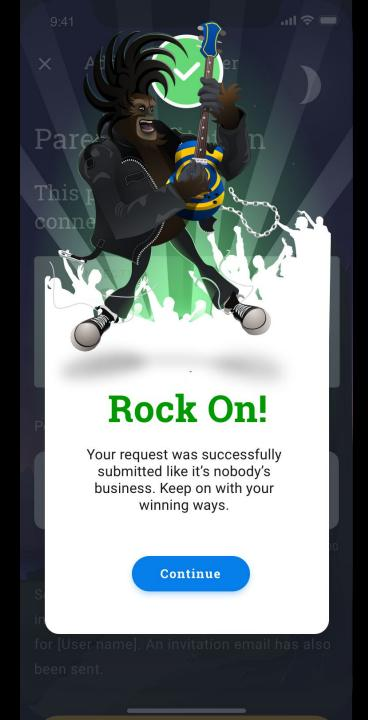






# Click "Finish" and your calendar is all set up...





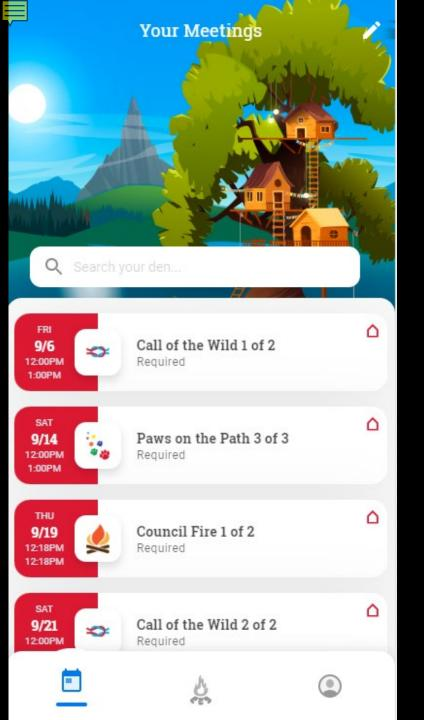




After the den is set up you are taken to the home screen for meetings.

Quick access to notifications, what den you are interacting with, your profile, and your next meeting.

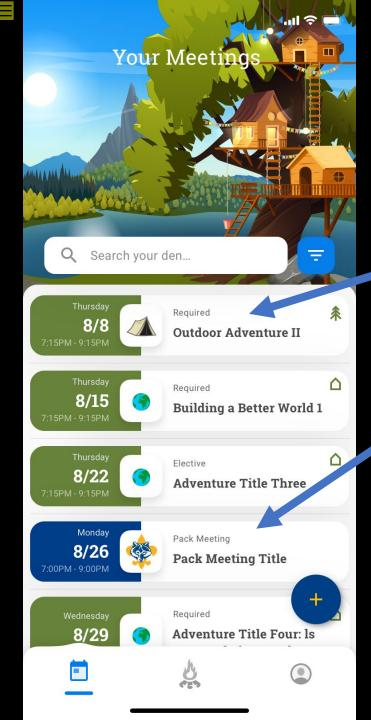
Bottom navigation is your meetings, home, and roster



# Den Meetings are Prearranged

A Den Leader can simply just follow the meetings in the order that are recommended.

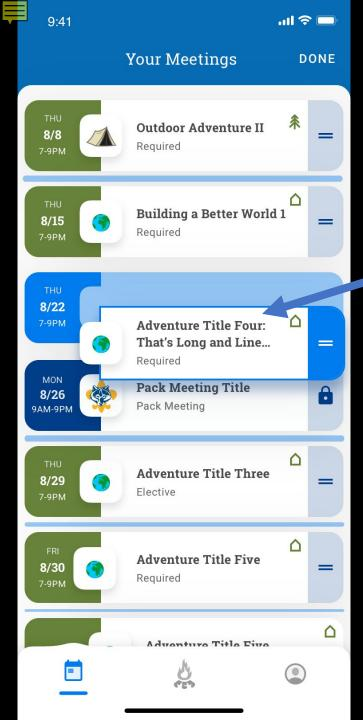
Most ranks have about 13 meetings that will get the Scouts to their badge of rank.



# Your Meeting's Calendar

Displays your Den Meetings

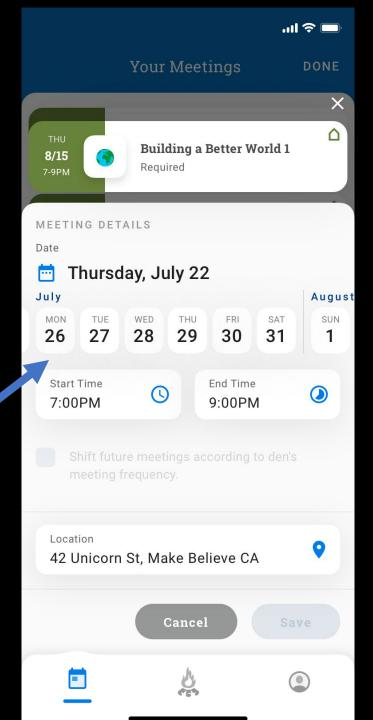
Displays Pack events and meetings that are in ScoutBook



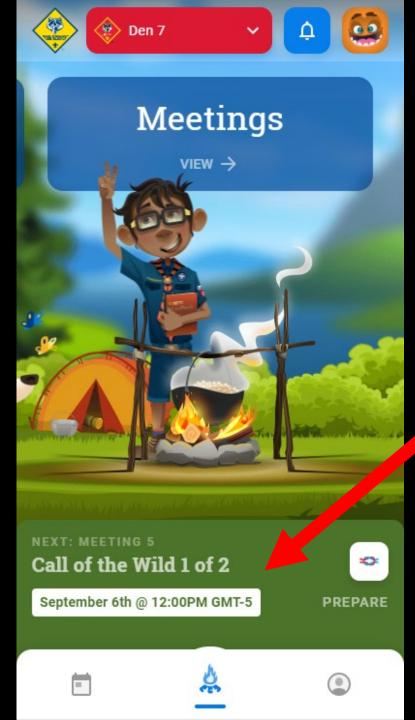
# Your Meetings

You can arrange meetings in a different order

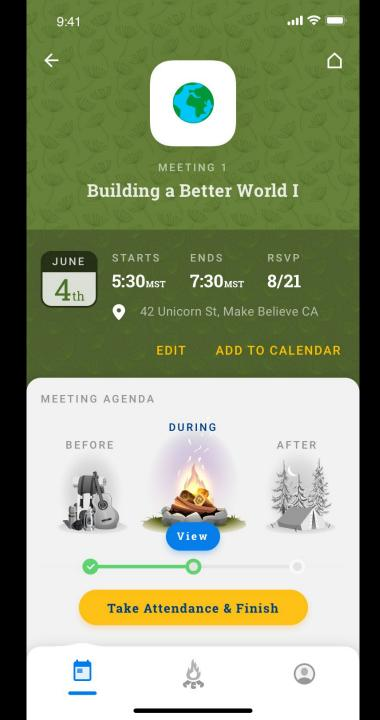
You can also change the meeting details of just one meeting







Click on the meeting tile to prepare for your next meeting.



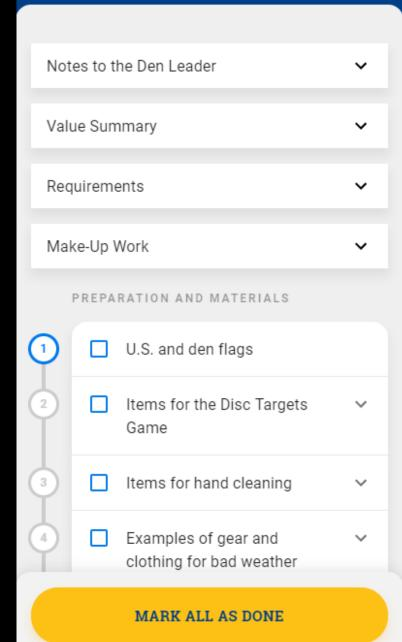
Adventure that the den will be working on at this meeting.

Date, time, and location of the meeting

Meetings are put into three main categories; before, during, and after



Before Meeting



# Before the Meeting

Notes to Den Leader

Value summary

Requirements

Make up work

**Preparation and Materials** 



#### × Meeting 5: Call of the Wild...

During Meeting

### GATHERING Play the Disc Targets Game. Demonstrate proper hand cleaning. OPENING CEREMONY Light the conduct candle. Conduct an opening flag ceremony. Recite the Outdoor Code. Review the Leave No Trace Principles for Kids. TALK TIME

MARK ALL AS DONE

# During the Meeting

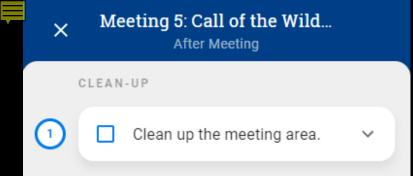
Gathering

**Opening Ceremony** 

Talk Time

**Activities** 

Closing

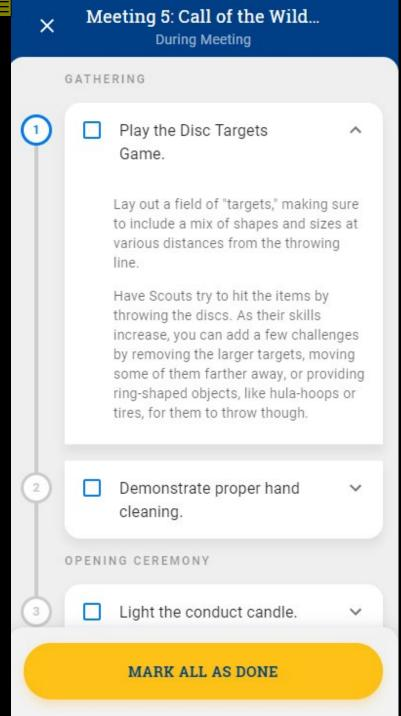


# After the Meeting

Clean up

Reminders

MARK ALL AS DONE



# Preparation Features

Drop down written instructions



#### Meeting 5: Call of the Wild... During Meeting

Conduct an opening flag ceremony.

Den Leader Tips & Tricks | Flag Ceremony

DEN LEADER TIPS & TRICKS
01:29

TLATER TO BER TIPS & TRICKS

- Put flag stands in place at the front of the room.
- Looking to the front, the U.S. flag stand is on the left.
- Flag guards are in the back of the room holding the flags.

You should have already checked to make sure that the flags fit in the flag holders and that the flags clear the ceiling.

Personnel: Narrator and color guard

MARK ALL AS DONE

# Preparation Features

Instructional videos

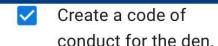




#### Meeting 1A: Bobcat

**During Meeting** 





Using the Den Code of Conduct poster (see example below), have all the Cub Scouts participate in setting expectations of behavior in the den.

The expectations your den sets should be high so that the Cub Scouts can learn how to achieve. Setting low expectations will lower everyone's performance and not meet the expectations families have of the program.

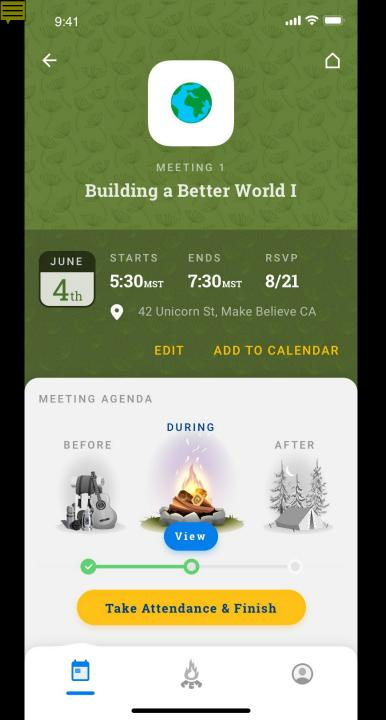


Den Code of Conduct poster

MARK ALL AS DONE

# Preparation Features

Links to resources such as downloads of PDF documents



#### Take Attendance and Finish



Attendance

7/8 attending

**ALL ATTENDED** 





Vương Mộng Nhi

Iraj Pirdoost





Samuil Sadovsky

Trashae Hubbard 90% Attendance 



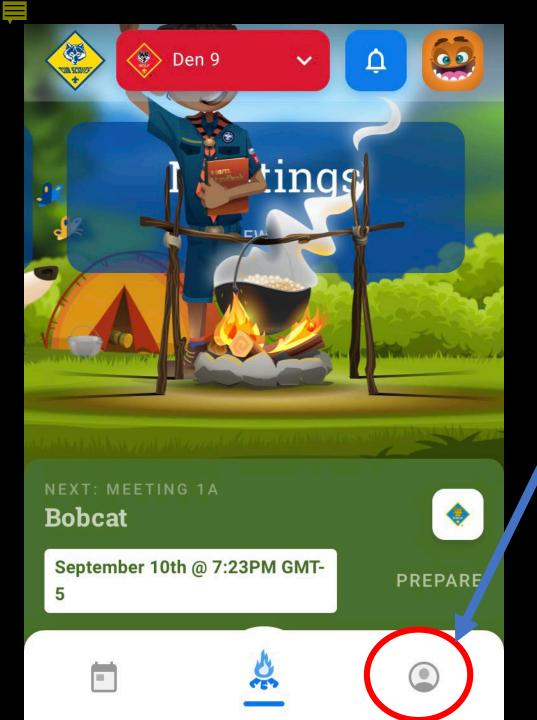


**Complete Den Meeting** 

# Click on the Scouts that were not at the meeting

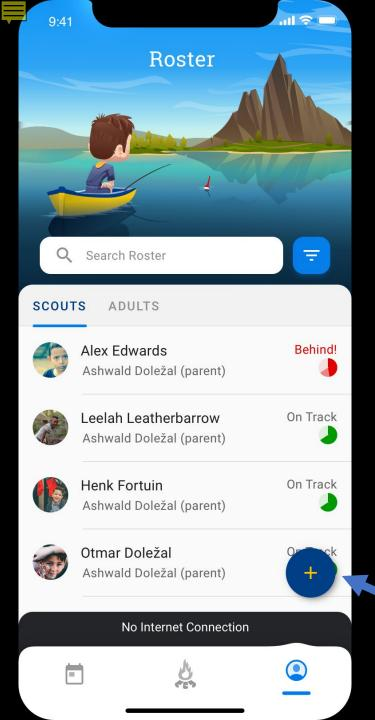
#### Click on Complete





## Den Roster

Den Roster



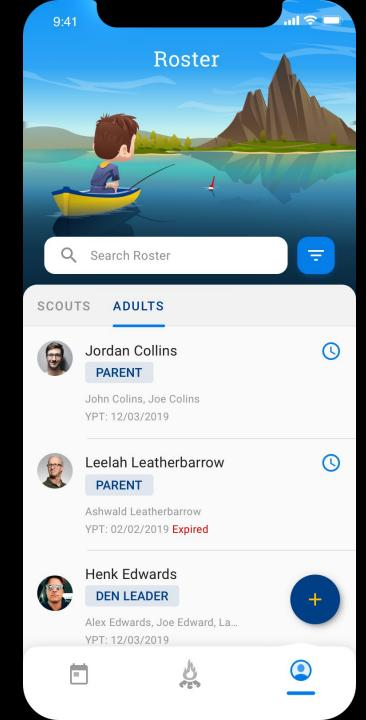
#### Den Roster

Youth that are in your den

Quick visual on progress

Adults are parents or other leaders in the den

Easy to add a new member





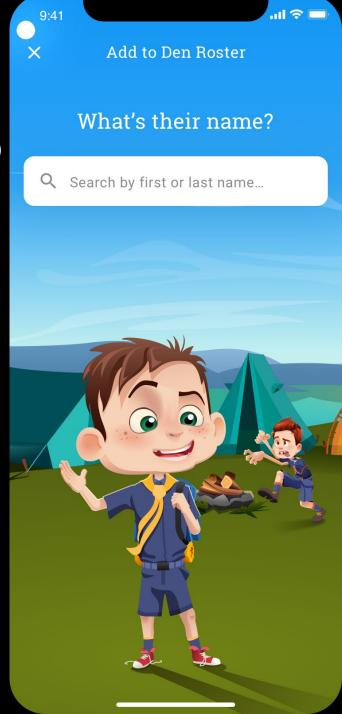
# Adding Members

Add Scouts, leaders or parents to the den

Youth and leaders must be registered prior to adding

Removing a member from the den does not remove them from the Pack

Connections to parents can also be done





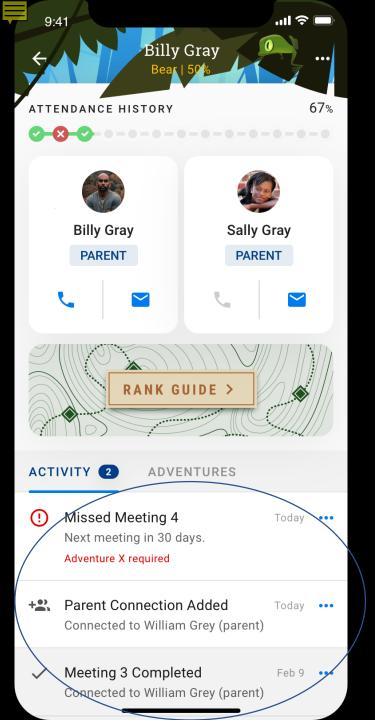
#### Den Member Profile

Quick visual cues on progress

Attendance and rank advancement

Quick view of adult parents or guardians

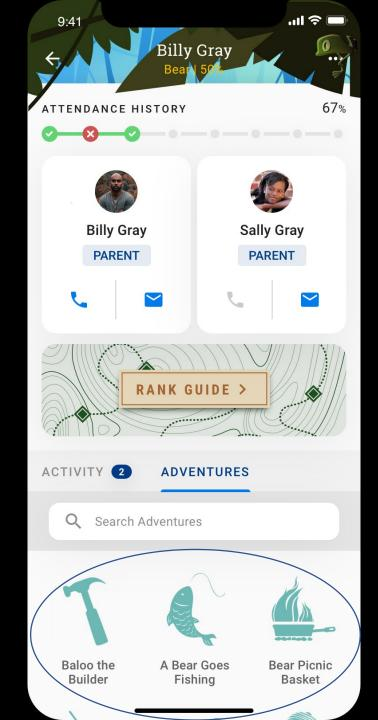
Quick ability to contact by phone or email



#### Den Member Profile

Activity log

Adventures Completed





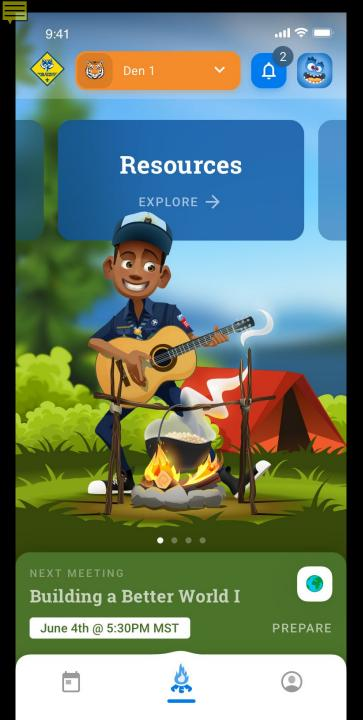
## Den Leader Account

Upload a photo of yourself for your profile

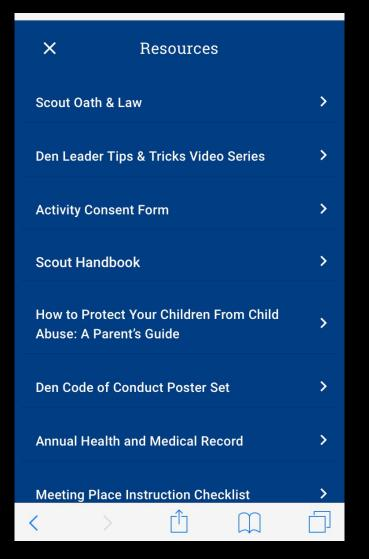
Direct access to your data

**Scouting Resources** 





### Resources



Informational and help videos

**Forms** 

Training



#### With Parent Connections

When an Adventure is earned – automatic notice to parent with value proposition.

Missed a meeting – automatic notice with what requirements need to be made up at home.



We hope that you and Chloe enjoyed the Tigers in the Wild adventure! We're guessing adventures like these were the reason you decided to be a Cub Scout!

On this adventure, Chloe talked about the Outdoor Code and the Leave No Trace Principles for Kids. She got to implement those procedures on the hike and have fun while practicing! During the time outdoors, Chloe learned about different plants and animals and showed how she could handle the Cub Scout Six Essentials and learned about why they are important to always have on-hand.

Here are a few key things Chloe learned:



**Self-Reliance** - It may have felt like a big step letting your Tiger prepare themselves, but part of learning to be an expert hiker, is being able to pack and carry your own gear. Independence and self-reliance are critical skills for Scouting, and life!



**Cheerfulness** - Signing songs, listening to stories, and acting out skits for everyone to enjoy are perfect ways to spend time with Tigers in the wild. Even if you're shy, you can still have fun performing with you Tiger buddies – just do your best!



**Respect for Nature** - This adventure showed Chloe that Scouts must be good protectors of the natural world and all of Earth's creatures.

Continue this adventure with a family trip to the park or playground, which can serve as an opportunity to talk about the Cub Scout six essentials and teaching your Cub